

# RBML Food Laboratory: reference Materials challenges and experience

Prepared by: Malak Shkeir May AlKourgie

# Summary

- Introduction about RBML food Laboratory
- Internal quality Control :Reference Materials
- ≻ List
- > type
- preparation
- challenges



## About us...

 RBML lab is one of the Lebanese leading providers of **food** and **water testing** services. With vast experience of offering a range of high quality analytical testing services across Lebanon and some middle east countries.

## **Testing services include:**

- Microbiological
- Chemical and Nutritional
- Pesticides residues analysis
- Contaminants
- Nutrition facts
- Air sampling
- *GMO*
- Heavy metals
- Food Colors



# **RBML is an accredited laboratory**

## Food and Feed:

- - Enumeration of Total Coliforms at 37 °C and E. Coli: Chromogenic Rapid E.coli'2 BIO-RAD,AOAC Certification No.050601AFNOR Validated
- Detection of Salmonella spp: Elisa-Immunoassay Transia Plate Salmonella Gold kit Nord Val 001
- Enumeration of Coagulase positive Staphylococci :Rapid Staph BIO-RAD AOAC Certification No.080602 AFNOR Validated P and C
- Horizontal method for the enumeration of Clostridium perfringens Colony-count technique :EN ISO 7937(02/2005) Microbiology of food and animal feeding stuffs Horizontal method for the enumeration of Clostridium perfringens Colony count technique at 37°C 24 hrs P and C.

### -Fruits and Vegetables:

- Pesticides residues determination of the analytes of the categories:
- organophosphates, organochlorines, triazines, triazoles, amides, benzimidazoles, carbamates, benzoyl urea, neonocotinoids: Documented in-house multi-residue methods based on the ESYD-G Pesticides Guidance Document ,01/20-10-2016, using the following analytical techniques: LC-MS/MS GC-MS/MS.

### Legumes:

 Determination of pesticide residues of the categoriesOrganophosphates, organochlorines, carbamates, triazines, triazoles, benzoylureas, neonicotinoids, amides, benzimidazoles, pyrethroids, various: In house multiresidue LC-MS/MS and GC-MS/MS method based on the QuEChERS method (European Union Reference Laboratory

#### CYPRUS ORGANIZATION FOR THE PROMOTION OF QUALITY CYPRUS ACCREDITATION BODY



#### ACCREDITATION CERTIFICATE no. L042-2

The Board of Governors of the Cyprus Organization for the Promotion of Quality acting as the authorized Cyprus Accreditation Body according to the Article 7 of the Law 156(1)/2002

#### grants accreditation to the

**RBML** Labs

in Beirut, Lebanon

which has been assessed according to the Accreditation Criteria for Testing Laboratories as defined in the standard

#### CYS EN ISO/IEC 17025:2005

as **competent to perform the Methods** defined in the Scope of Accreditation referred to in the **Annex** of this certificate; the said Annex represents inextricable part of the certificate. The **Accreditation Scope** can only be modified after a decision of the Cyprus Accreditation Body.

The current Accreditation Certificate, no. L042-2, is replacing the one issued on the 1<sup>st</sup> June 2017 and it is valid from the 18<sup>th</sup> September 2018 until the 12<sup>th</sup> September 2020.

Accreditation was granted for the first time on the 13<sup>th</sup> September 2012.

fis loannou irector

Date: 18th September 2018

This laboratory is accredited in accordance with the recognised International Standard ISO/IEC 17025:2005. This accreditation demonstrates technical competence for a defined scope and the operation of a laboratory quality management System (ISO-ILAC-IAF Communiqué, 18/01/2009).

Annex



of the Accreditation Certificate number L042-2

#### **Scope of Accreditation** of Laboratory RBML Labs


Valid from 13<sup>th</sup> September 2016 until 12<sup>th</sup> September 2020 \* Valid from 1<sup>st</sup> June 2017 until 12<sup>th</sup> September 2020 \*\* Valid from 18<sup>th</sup> September 2018 until 12<sup>th</sup> September 2020

Materials / Products	Type of testing / Countable properties	Methods / Techniques
	Enumeration of <i>Coliforms</i> and <i>E. Coli</i> at 37 °C	Chromogenic Rapid E.coli'2 BIO-RAD AOAC Certification No.050601, AFNOR Validated BRD 07/07-12/04, NMKL Validated NordVal 020
	Detection of <i>Salmonella</i> spp	Elisa-Immunoassay Transia Plate Salmonella Gold AOAC Certification No.010602 AFNOR Validated TRA 02/08-03/01, NMKL Validated NordVal 001
Food	Enumeration of <i>coagulase positive</i> Staphylococci	Rapid Staph BIO-RAD AOAC Certification No.080602, AFNOR Validated BRD 07/9-02/05, NMKL Validated NordVal 049
	Horizontal method for the enumeration of <i>Clostridium perfringens</i> — Colony-count technique	EN ISO 7937:2004 Microbiology of food and animal feeding stuffs – Horizontal method for the enumeration of <i>Clostridium perfringens</i> – Colony – count technique
Fruit and vegetables with high water content *	Pesticides residues determination of the analytes of the categories: organophosphates, organochlorines, triazines, triazoles, amides, benzimidazoles, carbamates, benzoyl urea, neonocotinoids, Pyrethroid**	In-house multi-residue methods based on based on the QuEChERS EN 15662 method using the following analytical techniques: LC-MS/MS and GC-MS/MS
Legumes**	Determination of pesticide residues of the categories: Organophosphates, organochlorines, carbamates, triazines, triazoles, benzoylureas, neonicotinoids, amides, benzimidazoles, pyrethroids, various	Documented in-house multi-residue methods based on the based on the QuEChERS EN 15662 method using the following analytical techniques LC-MS/MS and GC-MS/MS

# **Internal Quality Control**

QCs are used to measure

- Accuracy
- precision
- contamination effects.



## **Reference Materials:**

The Use of known materials can be used to assess the accuracy of the method, as well as obtaining information on interferences.

- Control (-)
- Control (+)



- Microbial Growth Productivity
- Preparation of Fortified (spiked) samples

## List of Reference Materials:

Organism	ATCC number	Reference	Lot number	Expiry Date	Concentration	Location	company
Clostridium Perfringens	13124	0318-CRM Swabs	318-226-1	31-8-2020		Micro lab/ microbiology section	Microbiologic s
L. monocytogenes (4b)	19115	0687 Z	687-228-3	31-8-2020	7.2x10 <sup>2</sup>	Micro lab/ microbiology section	Microbiologics
E.coli	8739	0483 E3	483-858-1	31-8-2020	5.7x10 <sup>3</sup>	Micro lab/ microbiology section	Microbiologics
E.coli	8739	0483 Z	483-820-1	31-5-2020	6.7x10 <sup>2</sup>	Micro lab/ microbiology section	Microbiologics
S.aureus	25923	0360E3-CRM	360-421-1	30-9-2020	5.1x10 <sup>3</sup>	Micro lab/ microbiology section	Microbiologics
K.aerogenes	13048	0306 E3-CRM	306-230-1	31-7-2020	7.8x10 <sup>3</sup>	Micro lab/ microbiology section	Microbiologics
K.aerogenes	13048	0306 Z	306-231-2	31-7-2020	8.9x10 <sup>2</sup>	Micro lab/ microbiology section	Microbiologics
S.Typhimurium	14028	0363 E3-CRM	363-369-1	30-9-2020	5.7x10 <sup>3</sup>	Micro lab/ microbiology section	Microbiologics
S.Typhimurium	14028	0363 Z	363-347-2	30-6-2020	8.0x10 <sup>2</sup>	Micro lab/ microbiology section	Microbiologics



## **Accredited Reference Material Producer**

A2LA has accredited

## MICROBIOLOGICS, INC. St. Cloud, MN

This accreditation covers the specific materials listed on the agreed upon Scope of Accreditation. This producer meets the requirements of ISO 17034:2016 General Requirements for the Competence of Reference Material Producers. This accreditation demonstrates technical competence for a defined scope and the operation of a quality management system.



Presented this 17th day of July 2018

President & CEO For the Accreditation Council Certificate Number 2655.02 Valid to February 29, 2020

For reference materials to which this accreditation applies, please refer to the reference material producer's Scope of Accreditation.

## Microbiologics<sup>®</sup>

Specifications Microorganism Name: Escherichia coli Catalog Number: 0483 Lot Number: 483-858** Reference Number: ATCC® 8739™* Purity: Pure Passage from Reference: 3 (7) Mean Assay Value (MAV): 5.7E+03 CFU per pellet	Expiration Date: 2020/8/31 Release Information: Quality Control Technologist: Alexandra D Stensvad Release Date: 2018/11/6
Perfo	rmance
Macroscopic Features:	Medium:
Medium to large, gray, mucoid, convex.	SBAP

m negative straight rod. Method: Gram Stain (1)	
ID System: MALDI-TOF (1) See attached ID System results document.	Other Features/ Challenges: Results (1) Oxidase (Kovacs): negative Beta-glucuronidase (E. coli Broth w/MUG): positive
	Amand Kupers Amanda Kuperus Quality Control Manager

\*Disclaimer: The last digit(s) of the lot number appearing on the product label and packing slip are merely a packaging event number. The lot number displayed on this certificate is the actual base lot number.

Note for Vitek®: Although the Vitek® panel uses many conventional tests, the unique environment of the card, combined with the short incubation period, may produce results that differ from published results obtained by other methods.

a Refer to the enclosed product insert for instructions, intended use and hazard/safety information.

Individual products are traceable to a recognized culture collection.



ATCC Licensed Derivative

ACCREDITED TESTING CERT #2655.01 (\*) The ATCC Licensed Derivative Emblem, the ATCC Licensed Derivative word mark and the ATCC catalog marks are trademarks of ATCC. Microbiologics, Inc. is licensed to use these trademarks and to sell products derived from ATCC® collutes.

(1) These tests are accredited to ISO/IEC 17025:2005.

(7) The Mean Assay Value (MAV) stated above may deviate from the end-user's MAV based on variables inherent to each laboratory environment, such as methods, media type, equipment, pipetles, and individual technician technique.

#### Bruker Daltonik MALDI Biotyper Classification Results



Meaning of Score Values

Range	Interpretation	Symbols	Color
2.00 - 3.00	High-confidence identification	(+++)	green
1.70 - 1.99	Low-confidence identification	(+)	yellow
0.00 - 1.69	No Organism Identification Possible	(-)	red

#### Meaning of Consistency Categories (A - C)

Category	Interpretation			
(A)	<b>High consistency:</b> The best match is a high-confidence identification. The second-best match is (1) a high-confidence identification in which the species is identical to the best match, (2) a low-confidence identification in which the species or genus is identical to the best match, or (3) a non-identification.			
(B)	<b>Low consistency:</b> The requirements for high consistency are not met. The best match is a high- or low-confidence identification. The second-best match is (1) a high- or low-confidence identification in which the genus is identical to the best match or (2) a non-identification.			
(C)	No consistency: The requirements for high or low consistency are not met.			

Sample Name:	Escherichia coli
Sample Description:	0483
Sample ID:	483-858
Sample Creation Date/Time:	2018-10-30T12:46:48.068 ADS
Applied MSP Library(ies):	BDAL, Mycobacteria Library (bead method), Filamentous Fungi Library 1.0, Listeria

Sample Name Sample ID   A7 (+++) (A) 483-858		Organism (best match)	Score Value	
		Escherichia coli		

#### Comments:

closely related to Shigella / Escherichia fergusonii and not definitely distinguishable at the moment

## Statistical Analysis Certificate

Microorganism Name: Escherichia coli Reference #: ATCC® 8739™\* Catalog #: 0483 Lot #: 483-858\*\* Expiration Date: 2020/8/31 (7) Mean Assay Value (MAV): 5.7E+03 CFU per pellet Standard Deviation: 1.4E+03 Coefficient of Variation: 24% 99% Confidence Interval of 5.3E+03 to 6.2E+03 CFU 95% Confidence Interval of 5.4E+03 to 6.1E+03 CFU

Method used to determine Mean Assay Value: Spiral Biotech Test Method Medium Employed: TSA Incubation Time and Temp: 24 hrs at 34-38 degrees C

mand hopens

Amanda Kuperus Quality Control Manager AUTHORIZED SIGNATURE

(7) The Mean Assay Value (MAV) stated above may deviate from the end-user's MAV based on variables inherent to each laboratory environment, such as methods, media type, equipment, pipettes, and individual technician technique.

The last digit(s) of the lot number appearing on the product label and packing slip are merely a packaging event number. The lot number displayed on this certificate is the actual base lot number. The information included in this Statistical Analysis Certificate is strictly based on the product's lot number. A product lot number may be assigned to multiple packaging configurations. As a result, this certificate only lists the lot number and does not include a product description. © 2012 Microbiologics, Inc. All Rights Reserved. 200 Cooper Avenue North Saint Cloud, MN 56303

# **Type Of Reference Materials:**

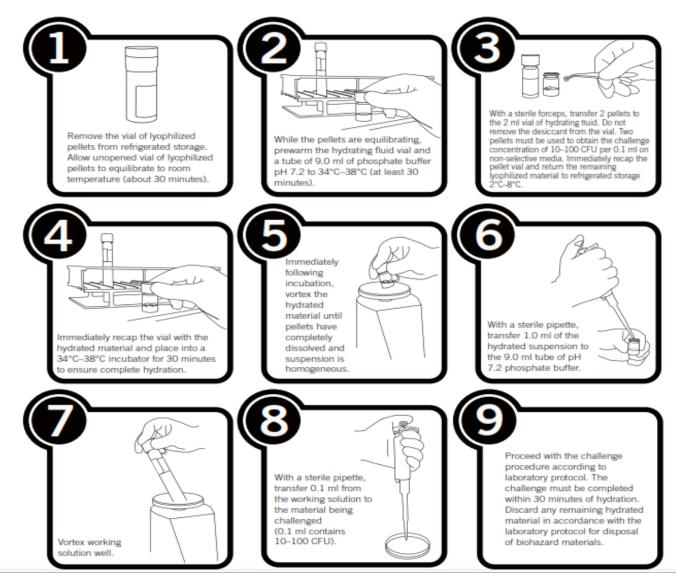


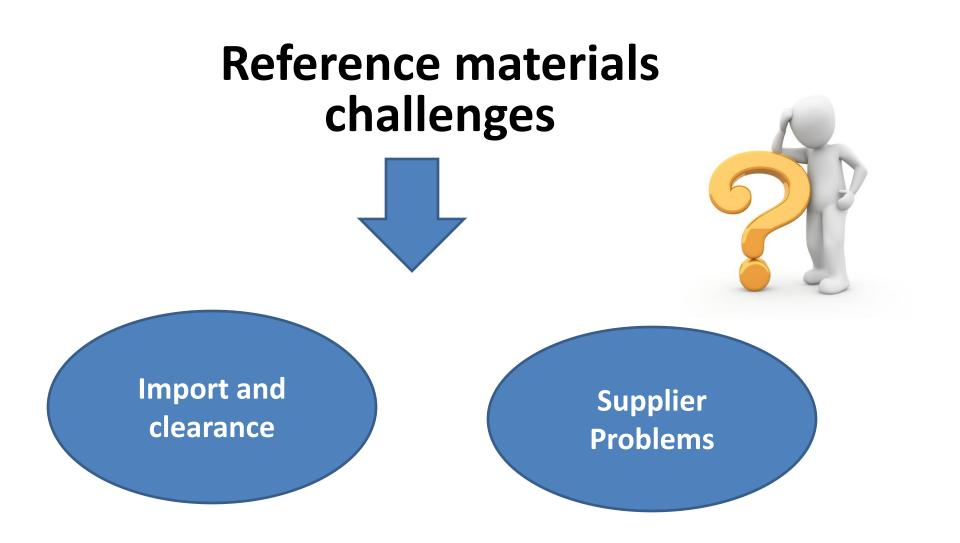
-With hydrating Fluid -Concentration between 10-100 CFU/0.1ml



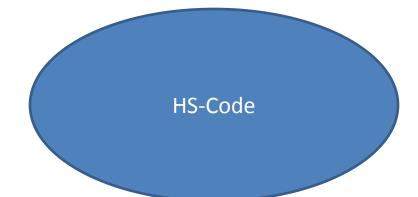
-PBS buffer for hydration -range of CFU Concentration (proportional to the volume of PBS buffer)

## Reference Materials: Hydration and Dilution





# Reference materials challenge: Import and Clearance



License is only provided after proving that these dangerous substances are imported for medical purposes only and not for research

UN number to prove that this item is bought for non-military research

Transportation and storage conditions (dry ice)

## Reference materials challenge: Import and Clearance

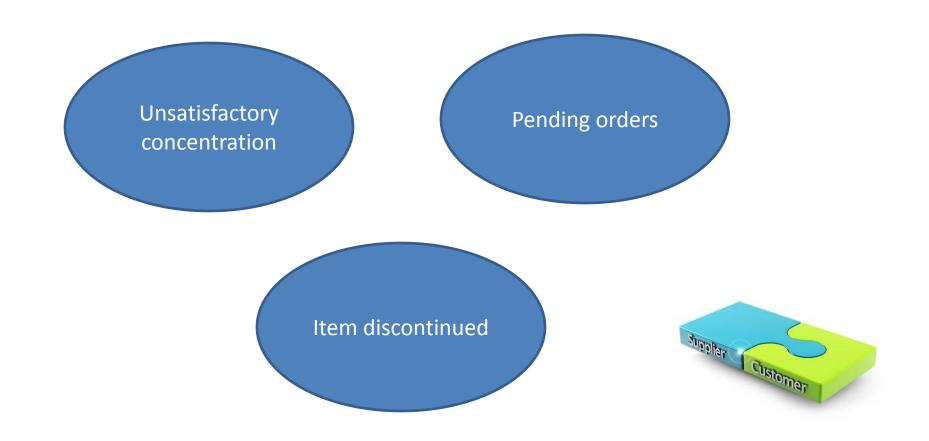
Import our orders to Amman Representative

Issuing invoice from Amman without HS code IMPORT GA TY

Shipping reference materials by regular courier or shipping forwarder



# Reference materials challenge: supplier problems



# Reference materials challenge: unsatisfactory concentration

Each microorganism pellet has a predetermined range of CFUs as per the certificate of Analysis

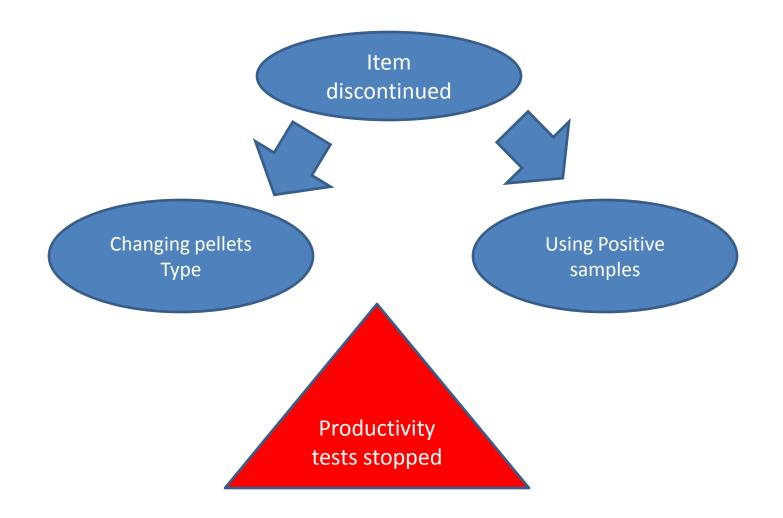
In some received pellets the number of colonies is lower than the assigned value.

Ex:For a pellets with a range of 10-100 CFU/0.1ml the number of colonies observed after culture was 8-15 CFU/0.1 ml

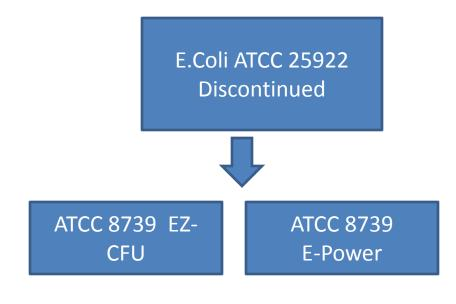


After sending several complaints to the supplier some reference materials was considered as discontinued

# Reference materials challenge: items discontinued



## Example 1:E.Coli



## for E.coli Different ATCC Enumerated Range



200 Cooper Avenue North Seint Cloud, Minnesota 56303 USA www.microbiologics.com

November 5, 2018

Dear Microbiologics Customer,

Escherichia coli derived from ATCC<sup>®</sup> 25922<sup>™</sup>\*, Microbiologics catalog numbers 0335E3 and 0335C, have continued to encounter unsatisfactory results in recovery. As a result, we have decided to discontinue 0335E3 and 0335C.

At Microbiologics, we strive to provide the highest quality biomaterial for a safer, healthier world. 0335E3 and 0335C were on backorder for a prolonged period while we attempted to produce lots that met our stringent standards. Due to the continued unsatisfactory recovery, all backorders will be cancelled.

We offer Escherichia coli derived from ATCC<sup>®</sup> 25922<sup>™</sup>\* in our KWIK-STIK<sup>™</sup> and LYFO-DISK<sup>™</sup> formats. If you are looking for an enumerated format, please consider ordering a different strain of Escherichia coli, such as Escherichia coli derived from ATCC<sup>®</sup> 8739<sup>™</sup>\* in the EZ-CFU<sup>™</sup> or Epower<sup>™</sup> E3 format (0483C or 0483E3).

Thank you for your patience and understanding. Please reach out to our Customer Service team at 1.320.253.1640 or <u>info@microbiologics.com</u> with questions or to order an alternative product.

Sincerely,

Megan Murn Industrial Market Manager Microbiologics

## **Example 2: Clostridium Perfringens**

Clostridium ATCC13124 enumerated range Discontinued



Clostridium ATCC13124 swab Dear Dr. Rami,

Hope my email finds you well.

Please find my answers below regarding your requests;

#### 1st; Clostridiumperfringens ATCC 13124/new code 0318E3 OR 0318E3/ CRM

Microbiologics nowadays have the non-enumerated range only; http://www.microbiologics.com/item-type/Product?keywords=13124

According the enumerated one; they are currently working on a format called EZ-ACCUSHOT Food, which will be dedicated to the food industry with the appropriate strains for this market and concentrations. It is supposed to be ready on 2020

For Clostridium Perfringens: Same ATCC Non Enumerated range



